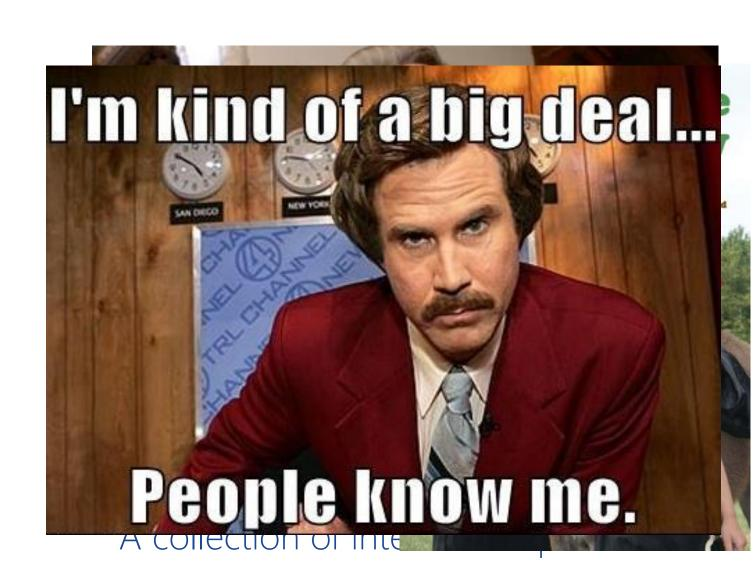


President, Pragmatic Works Training
Microsoft Data Platform MVP
Author of 7 books
Contributor JAX PUG
Blogs at DevinKnightSQL.com

Twitter: @knight_devin DKnight@pragmaticworks.com





Agenda

Deployment

Collaboration and Sharing

Security

Data Refresh





Deployment Methods

Cloud Deployment

Power BI Service

Dashboards included

Deploy to workspaces

Power BI Desktop (Publish)

On-Prem Deployment

Power BI Report Server

No Dashboards

Deploy to folders

Power BI Desktop (Save as)







Cloud Deployment

Workspaces

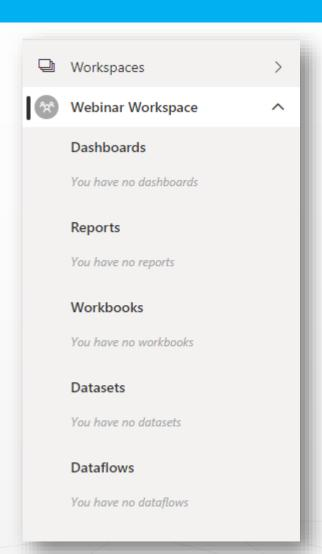
Virtual Container for Deployment

My Workspace

Have more than one person be an admin of your workspaces

Sharing and Collaboration... more on this later

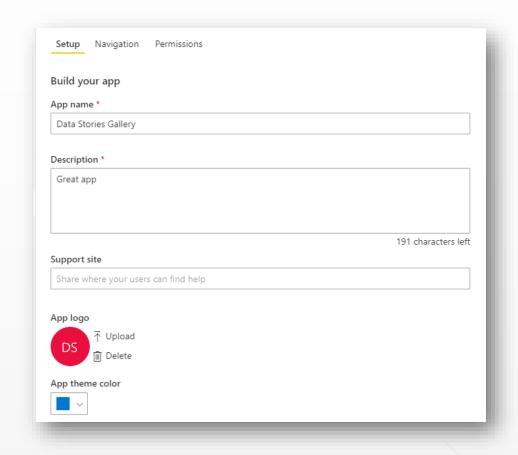




Deploying to the Power BI Service



Sharing and Collaboration



Power BI Apps

Distribution to whole organization, specific people, or groups.

PBI Users can easily install the apps

Requires Power BI Pro (unless Apps reside in PBI Premium)

Install automatically



Sharing and Collaboration



Security



Create Role

In the Power BI Desktop define what the Role can do.

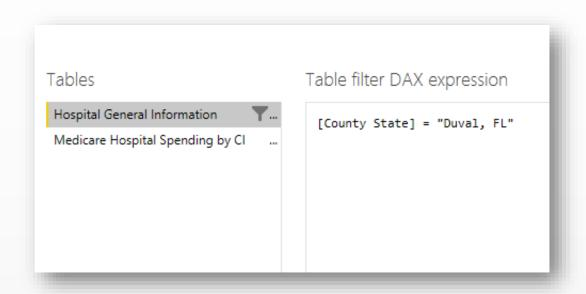


Assign Users or Groups

In the Power BI Service assign Users to the Role you created.



Basic Row Level Security



Configuration

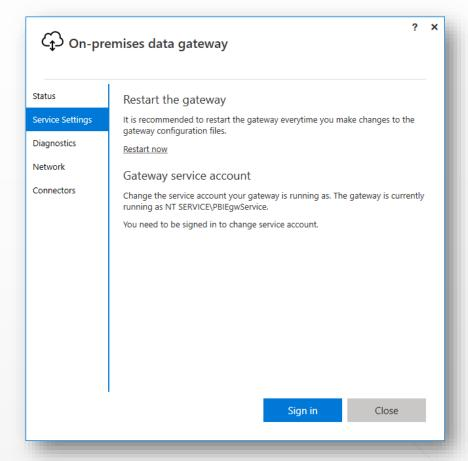
Gives the ability to restrict specific rows of data from being viewed by your report users



Security



Data Refresh





Setup

The process of loading the dataset with the most recent available data

Data Gateway

Needed for refreshing your on-prem data sources

Cloud data sources automatically refresh once an hour

Data Refresh

